

Citizenship in the Nation

Merit Badge Workbook



This workbook can help you but you still need to read the merit badge pamphlet.

This Workbook can help you organize your thoughts as you prepare to meet with your merit badge counselor. You still must satisfy your counselor that you can demonstrate each skill and have learned the information. You should use the work space provided for each requirement to keep track of which requirements have been completed, and to make notes for discussing the item with your counselor, not for providing full and complete answers. If a requirement says that you must take an action using words such as "discuss", "show", "tell", "explain", "demonstrate", "identify", etc, that is what you must do.

Merit Badge Counselors may not require the use of this or any similar workbooks.

No one may add or subtract from the official requirements found in Boy Scout Requirements (Pub. 33216 - SKU 621535).

The requirements were last issued or revised in 2005	•	This workbook was updated in September 2016.

Scout's Name:_____ Unit: _____

Counselor's Name: _____ Counselor's Phone No.: _____

http://www.USScouts.Org • http://www.MeritBadge.Org

Please submit errors, omissions, comments or suggestions about this workbook to: Workbooks@USScouts.Org Comments or suggestions for changes to the requirements for the merit badge should be sent to: Merit.Badge@Scouting.Org

1. Explain what citizenship in the nation means and what it takes to be a good citizen of this country.

What citizenship in the nation means:

What it takes to be a good citizen:

Discuss the rights, duties, and obligations of a responsible and active American citizen.

Rights:

Workbook © Copyright 2016 - U.S. Scouting Service Project, Inc. - All Rights Reserved Requirements © Copyright, Boy Scouts of America (Used with permission.)

This workbook may be reproduced and used locally by Scouts and Scouters for purposes consistent with the programs of the Boy Scouts of America (BSA), the World Organization of the Scout Movement (WOSM) or other Scouting and Guiding Organizations. However it may NOT be used or reproduced for electronic redistribution or for commercial or other non-Scouting purposes without the express permission of the U.S. Scouting Service Project, Inc. (USSSP).

Duties,

hliantiona			
Obligations:.			

2. Do TWO of the following:

🗌 а.	Visit a place that is lis	sted as a National Histor	ic Landmark or that is on	the National Register	of Historic Places.	Tell
	your counselor what	you learned about the la	ndmark or site and what	you found interesting	about it.	

b. Tour your state capitol building or the U.S. Capitol. Tell your counselor what you learned about the capitol, its function, and the history.

C. Tour a federal facility. Explain to your counselor what you saw there and what you learned about its function in the local community and how it serves this nation.

d. Choose a national monument that interests you.

Using books, brochures, the Internet (with your parent's permission), and other resources, find out more about the monument. Tell your counselor what you learned, and explain why the monument is important to this country's citizens.

3. Watch the national evening news five days in a row OR read the front page of a major daily newspaper five days in a row. Discuss the national issues you learned about with your counselor.


Choose one of the issues and explain how it affects you and your family.


- 4. Discuss each of the following documents with your counselor. Tell your counselor how you feel life in the United States might be different without each one.
 - a. Declaration of Independence


b. Preamble to the Constitution




c. The Constitution











5. List the six functions of government as noted in the preamble to the Constitution.

Function	Discuss with your counselor how these functions affect your family and local community.

6. With your counselor's approval, choose a speech of national historical importance.

Find out about the author, and tell your counselor about the person who gave the speech.

Explain the importance of the speech at the time it was given, and tell how it applies to American citizens today.

Importance at the time:

How it applies today:

Choose a sentence or two from the speech that has significant meaning to you, and tell your counselor why.

7. Name the three branches of our federal government and explain to your counselor their functions. Explain how citizens are involved in each branch. For each branch of government, explain the importance of the system of checks and balances.

Branch:	
Function:	
Citizen Involvement:	
Importance of Checks	
Importance of Checks & Balances:	

Branch:	
Function:	
Citizen Involvement:	
Importance of Checks & Balances:	
& Balances:	

Branch:	
Function:	
Citizen Involvement:	
Cilizen involvement:	
Importance of Checks & Balances:	
a balances.	
Name your two senators an	L Id_the member of Congress from your congressional district.
Senator:	
Senator:	
Member of Congress:	

Write a letter about a national issue and send it to one of these elected officials, sharing your view with him or her.

Show your letter and any response you receive to your counselor.

Requirement resources can be found here:

http://www.meritbadge.org/wiki/index.php/Citizenship in the Nation#Requirement resources

Important excerpts from the Guide To Advancement - 2015, No. 33088 (SKU-620573)

[1.0.0.0] — Introduction

The current edition of the Guide to Advancement is the official source for administering advancement in all Boy Scouts of America programs: Cub Scouting, Boy Scouting, Varsity Scouting, Venturing, and Sea Scouts. It replaces any previous BSA advancement manuals and previous editions of the Guide to Advancement.

[Page 2, and 5.0.1.4] — Policy on Unauthorized Changes to Advancement Program

No council, committee, district, unit, or individual has the authority to add to, or subtract from, advancement requirements. There are limited exceptions relating only to youth members with special needs. For details see section 10, "Advancement for Members With Special Needs".

[Page 2] — The "Guide to Safe Scouting" Applies

Policies and procedures outlined in the *Guide to Safe Scouting*, No. 34416, apply to all BSA activities, including those related to advancement and Eagle Scout service projects.

[7.0.3.1] — The Buddy System and Certifying Completion

A youth member must not meet one-on-one with an adult. Sessions with counselors must take place where others can view the interaction, or the Scout must have a buddy: a friend, parent, guardian, brother, sister, or other relative—or better yet, another Scout working on the same badge—along with him attending the session. If merit badge counseling or instruction includes any Web-based interaction, it must be conducted in accordance with the BSA Social Media Guidelines (<u>http://www.scouting.org/Marketing/Resources/SocialMedia</u>). For example, always copy one or more authorized adults on email messages between counselors and Scouts.

When the Scout meets with the counselor, he should bring any required projects. If these cannot be transported, he should present evidence, such as photographs or adult verification. His unit leader, for example, might state that a satisfactory bridge or tower has been built for the Pioneering merit badge, or that meals were prepared for Cooking. If there are questions that requirements were met, a counselor may confirm with adults involved. Once satisfied, the counselor signs the blue card using the date upon which the Scout completed the requirements, or in the case of partials, initials the individual requirements passed.

Note that from time to time, it may be appropriate for a requirement that has been met for one badge to also count for another. See "Fulfilling More Than One Requirement With a Single Activity," 4.2.3.6.

[7.0.3.2] — Group Instruction

It is acceptable—and sometimes desirable—for merit badges to be taught in group settings. This often occurs at camp and merit badge midways, fairs, clinics, or similar events. Interactive group discussions can support learning. The method can also be attractive to "guest experts" assisting registered and approved counselors. Slide shows, skits, demonstrations, panels, and various other techniques can also be employed, but as any teacher can attest, not everyone will learn all the material.

There must be attention to each individual's projects and his fulfillment of *all* requirements. We must know that every Scout —actually and *personally*— completed them. If, for example, a requirement uses words like "show," "demonstrate," or "discuss," then every Scout must do that. It is unacceptable to award badges on the basis of sitting in classrooms *watching* demonstrations, or remaining silent during discussions.

It is sometimes reported that Scouts who have received merit badges through group instructional settings have not fulfilled all the requirements. To offer a quality merit badge program, council and district advancement committees should ensure the following are in place for all group instructional events.

- A culture is established for merit badge group instructional events that partial completions are acceptable expected results.
- A guide or information sheet is distributed in advance of events that promotes the acceptability of partials, explains how merit badges can be finished after events, lists merit badge prerequisites, and provides other helpful information that will establish realistic expectations for the number of merit badges that can be earned at an event.
- Merit badge counselors are known to be registered and approved.
- Any guest experts or guest speakers, or others assisting who are not registered and approved as merit badge counselors, do not accept the responsibilities of, or behave as, merit badge counselors, either at a group instructional event or at any other time. Their service is temporary, not ongoing.
- Counselors agree to sign off only requirements that Scouts have actually and personally completed.
- Counselors agree not to assume prerequisites have been completed without some level of evidence that the work has been done. Pictures and letters from
 other merit badge counselors or unit leaders are the best form of prerequisite documentation when the actual work done cannot be brought to the camp or site
 of the merit badge event.
- There is a mechanism for unit leaders or others to report concerns to a council advancement committee on summer camp merit badge programs, group
 instructional events, and any other merit badge counseling issues—especially in instances where it is believed BSA procedures are not followed. See
 "Reporting Merit Badge Counseling Concerns," 11.1.0.0.
- There must be attention to each individual's projects and his fulfillment of all requirements. We must know that every Scout—actually and personally— completed them.

It is permissible for guest speakers, guest experts, or others who are not merit badge counselors to assist in the counseling process. Those providing such assistance must be under the direction of a registered and approved counselor who is readily available onsite, and provides personal supervision to assure all applicable BSA policies and procedures—including those related to BSA Youth Protection—are in place and followed.

[7.0.3.3] — Partial Completions

A Scout need not pass all the requirements of one merit badge with the same counselor. It may be that due to timing or location issues, etc., he must meet with a different counselor to finish the badge. The Application for Merit Badge has a place to record what has been finished—a "partial." In the center section on the reverse of the blue card, the counselor initials for each requirement passed. In the case of a partial completion, the counselor does not retain his or her portion of the card. A subsequent counselor may choose not to accept partial work, but this should be rare. A Scout, if he believes he is being treated unfairly, may work with his unit leader to find another counselor. An example for the use of a signed partial would be to take it to camp as proof of prerequisites. Partials have no expiration except the Scout's 18th birthday. Units, districts, or councils shall not establish other expiration dates for partial merit badges.

[7.0.4.8] — Unofficial Worksheets and Learning Aids

Worksheets and other materials that may be of assistance in earning merit badges are available from a variety of places including unofficial sources on the Internet and even troop libraries. Use of these aids is permissible as long as the materials can be correlated with the current requirements that Scouts must fulfill. Completing "worksheets" may suffice where a requirement calls for something in writing, but this would not work for a requirement where the Scout must discuss, tell, show, or demonstrate, etc. Note that Scouts shall not be required to use these learning aids in order to complete a merit badge.